

Brussels, 4.5.2018 SWD(2018) 246 final

PART 3/9

COMMISSION STAFF WORKING DOCUMENT

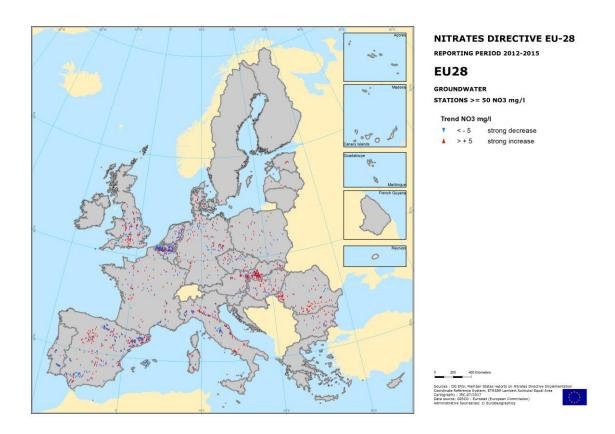
Accompanying the document

Report from the Commission to the Council and the European Parliament

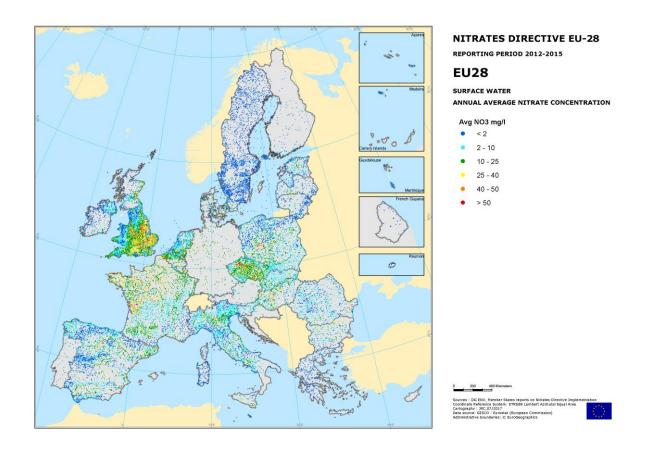
on the implementation of Council Directive 91/676/EEC concerning the protection of waters against pollution caused from agricultural sources based on Member State reports for the period 2012-2015

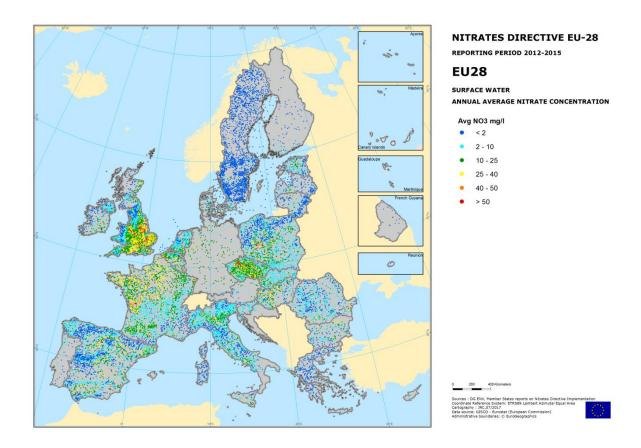
{COM(2018) 257 final}

EN EN

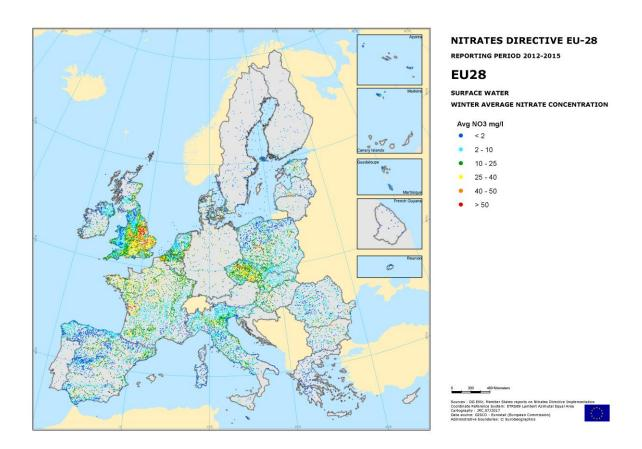


Map 8. Trends in nitrates concentrations in groundwater between the reporting periods 2008-2011 and 2012-2015, for stations with an average annual nitrate concentration equal to or above 50 mg/L in 2012-2015.

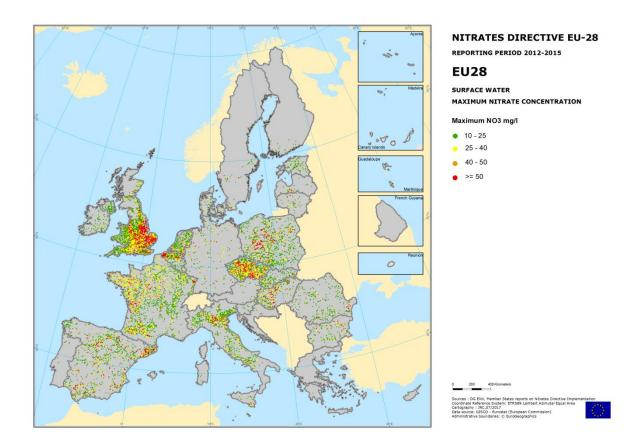




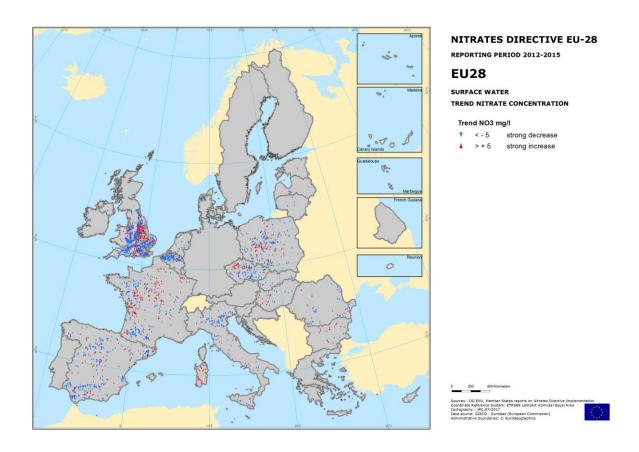
Map 9. Annual average nitrate concentrations in surface water for the reporting period 2012-2015.



Map 10. Winter average nitrate concentrations in surface water for the reporting period 2012-2015.



Map 11. Maximum nitrate concentrations in surface water for the reporting period 2012-2015.



Map 12. Trends in annual average nitrate concentrations in surface water between the reporting periods 2008-2011 and 2012-2015 for all stations.